**Technical Specifications Data Sheet** 

# <u>JoeScan</u>

3-D Vision Profiling

# 3-D LASER SCANNING MADE FOR SAWMILLS

#### **Product Overview**

The JS-25 WX Scan Head is a high-performance laser scanner that delivers fast and accurate profile measurements over a wide field of view. It provides a winning combination of reliability, performance and ease of use.

**Easy to Use:** The JS-25 WX is part of JoeScan's proven and reliable JS-25 scanner platform, developed to make scanning systems easier to install and maintain. It requires only 24VDC and an Ethernet connection for operation, and it can be installed in any orientation in minutes using the optional Mount Kit.

The scanner uses an Ethernet interface, allowing the optimizer to communicate directly with the scanner without special hardware. The interface enables users to configure and calibrate the scanner on their PCs and to view real-time profile data and camera images.

Power input to the scanner is via the iCONN Systems waterproof (8-pin) connector. This connector can also be used to connect and synchronize the scan head with other production-line components and optimizer programs. All scanners use JoeScan's reliable QuickPulse laser technology, which helps maximize the laser life.

The JS-25 WX is fully backward compatible with scanners in the JS-20 product family. It can serve as a drop-in replacement in systems that use JS-20 scan heads.

**Fast and Accurate:** The JS-25 WX is capable of creating a scan zone up to 42" (1067mm) wide. During the scanning process, the scan head can make up to 850 profile measurements per second, each containing up to 242 data points. Measurement accuracy ranges from from +/- 0.025" at 24" (+/- 0,6mm @ 610mm) standoff to +/- 0.035" at 48" standoff (+/- 0,9mm @ 1,2m).

**Rugged and Reliable:** Like all JoeScan products, the JS-25 WX is designed for the most challenging environments. It withstands extreme vibration, and the aluminum housing is sealed to keep out dust and moisture.

The **JS-25 WX** is ideally suited for applications that require accurate profile measurements across a wide field of view.




#### **Key Features**

- Wide field of view up to 42" (1067mm)
- Scan rate up to 850 profiles per second
- Measurement accuracy up to +/- 0.025" (+/- 0,6mm)
- Industry standard Ethernet interface
- Rugged, fully sealed aluminum housing
- Image View feature for easy troubleshooting
- Backward compatible with JS-20 scan heads
- 5-year defect warranty and 10-year product support policy

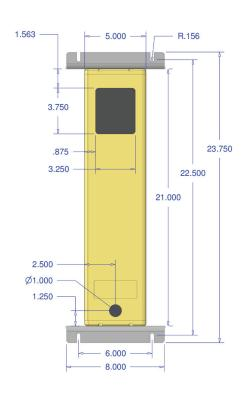
#### **Typical Applications**

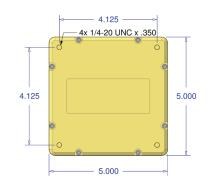
- Transverse scanning of boards and cants
- Short-standoff lineal scanning

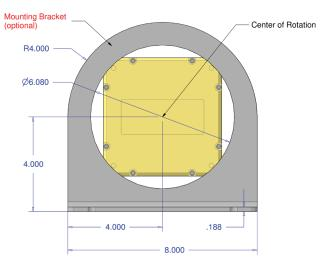


#### **Product Dimensions**

(All dimensions in inches)

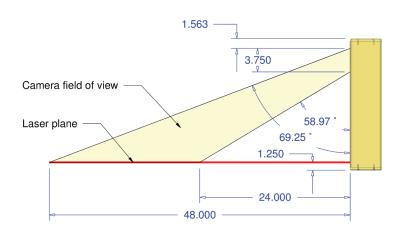


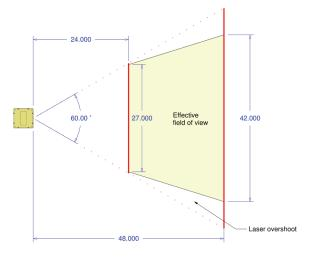




#### **Field-of-View Details**

(All dimensions in inches)





#### **Mounting Guidelines**

- An optional Mount Kit is available for this product.
- Attach brackets by inserting stainless ¼-20 x ½" screws into the four threaded holes on each end of the scanner.
- Maintain minimum clearances from the ends of the scanner (including brackets and screws) as shown below.

#### Laser End


Minimum clearance = 0.5"



#### **Using the Optional Mount Kit**

#### **KIT CONTENTS**

- (2) scanner brackets
- (8) stainless screws 1/4-20 x 1/2"



1 Loosely attach each bracket using four stainless screws.

**NOTE:** Screws are inserted inside the bracket; screw head holds the bracket in place.

Rotate scanner to the desired orientation; then tighten screws to secure in place.

3 Secure bracket to solid mounting surface using 5/16"-diameter bolts (not provided).

#### **Product Warranty and Support**

JoeScan products are proven to be durable and reliable, which allows it to offer an industry-leading warranty and a long-term product support policy.

All products are covered by a **5-year limited warranty\*** that begins when the product ships from JoeScan. If a scan head is found to be faulty, JoeScan will either repair or replace the product at no charge. It's that simple.

What's more, JoeScan offers a **10-year product support policy**. After the warranty period, JoeScan will provide support – including technical assistance and product repair services – at the customer's expense for 10 years after the product's original shipping date. If JoeScan is unable to provide product support, then it will supply a replacement scanner that has equivalent or enhanced capabilities.

Additional details about the warranty and product support policy are available upon request.

\* Warranty is limited to product defects and damage caused by normal wear and tear. It does not cover damage caused by accidents or improper use.

JoeScan offers an industry-leading warranty and a long-term product support policy. The 5-year warranty helps eliminate unexpected maintenance costs. JoeScan adds to that a 10-year product support policy to protect against obsolescence.

#### **Product Specifications**

General	
Dimensions	21" x 5" x 5" (533mm x 127mm x 127mm)
Weight	12 lbs. (5,4 kg)
Laser Type	Pulsed, Class Illa
Laser Color	Visible red
User Interface	PC
Data Interface	10/100BaseT Ethernet

24" to 48"	(610mm to 1,2m)
27" @ 24" standoff 42" @ 48" standoff	(686mm @ 610mm) (1067mm @ 1,2m)
+/- 0.025" @ 24" standoff +/- 0.035" @ 48" standoff	(+/- 0,6mm @ 610mm) (+/- 0,9mm @ 1,2m)
Up to 850 profiles/sec.	
8 points/inch @ 24" standoff 5 points/inch @ 48" standoff	•
Up to 242	
	27" @ 24" standoff 42" @ 48" standoff +/- 0.025" @ 24" standoff +/- 0.035" @ 48" standoff Up to 850 profiles/sec. 8 points/inch @ 24" standoff 5 points/inch @ 48" standoff

-20° to 50°C (0° to 120°F)
Fully operational between indoor lighting (no sunlight) and complete darkness

<b>Power Supply</b>		
Voltage Range	20 - 28VDC	
Max Current	0.35A @ 24VDC	
Voltage Ripple	< 5Vpp	

Quadrature Encoder/Start Scan Inputs			
Primary Signaling Standard	RS-422 differential		
Alternate Signaling	Open collector on "+" channel (+ channels have built-in 2k pull-up to 5V)		
Input Voltage Range	0 - 5VDC		
Max Encoder Rate	100,000 pulses/sec. differential		

#### **PC Requirements**

The diagnostic and calibration software (JSDiag) will run on any operating system with Java® 1.5 installed, including Microsoft® Windows®, Mac OS® X, Linux®, Oracle® Solaris and others.

#### **Optional Accessories**

JS-25 Control Cable (iCONN Systems water-proof 8-pin connector)

LTW Sealed Ethernet Cable

Mount Kit

iCONN Systems Waterproof Connector				
Wire Color	Pin	Function		
White	1	Encoder B -		
Green	2	Encoder B +		
White/Black	3	Start Scan -		
White/Red	4	Start Scan +		
White/Yellow	5	Encoder A -		
White/Green	6	Encoder A +		
Black	7	Ground		
Red	8	+24VDC		

#### Warranty/Support

5-year product warranty (free repair or replacement of defective products)

10-year product support policy



Illustrations, descriptions and technical specifications are not binding and are subject to change without notice.



